

1718 W. Fullerton Ave Chicago, IL 60614 Tel: 773-770-1195 Fax: 773-935-5613 www.edgelighting.com info@edgelighting.com MAR-RD-22-_-CH

MAR-SQ-24-_-CH

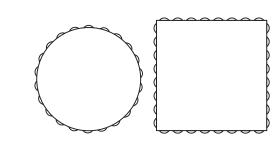
904-MARILYN-01

Installation Instructions for Marilyn Round & Square

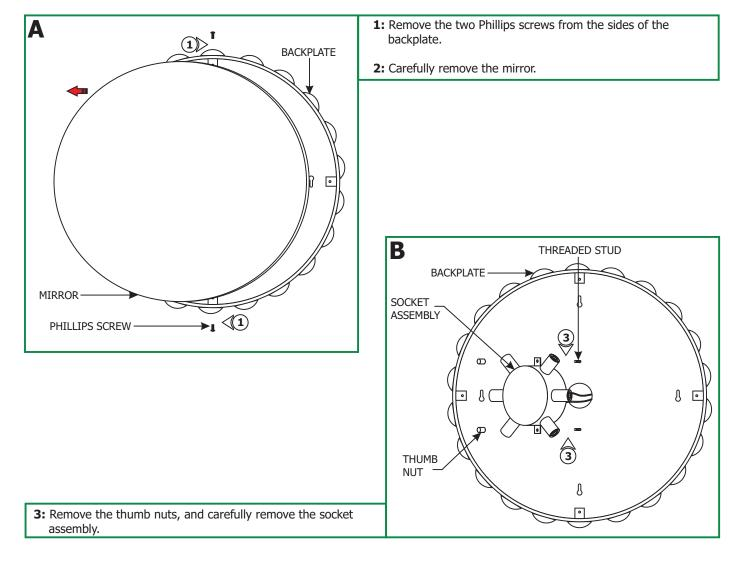
IMPORTANT INFORMATION

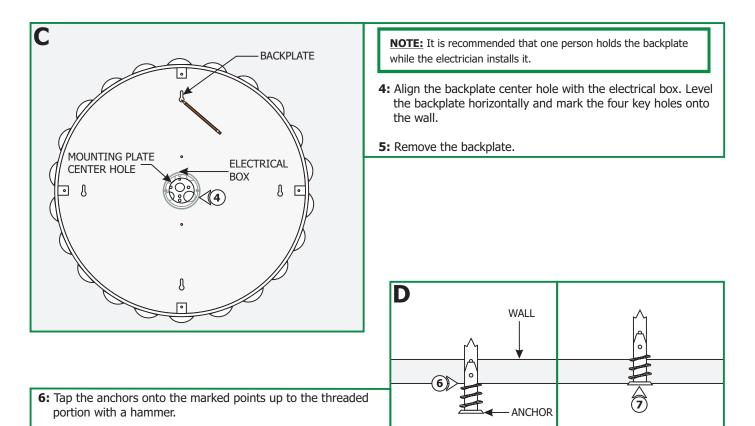
- This product is wall mounted only.
- This instruction shows a typical installation
- This Fluorescent lamps are not dimmable.

SAVE THESE INSTRUCTIONS!

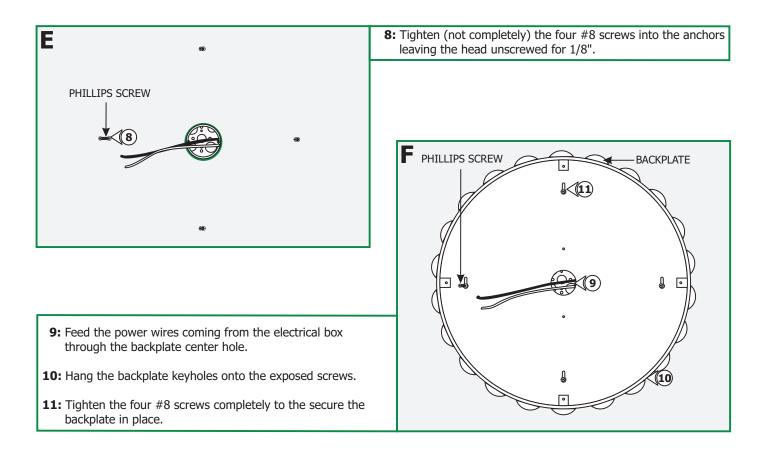


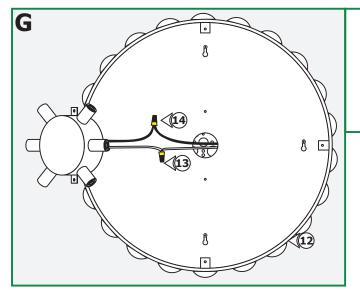
Install the Backplate



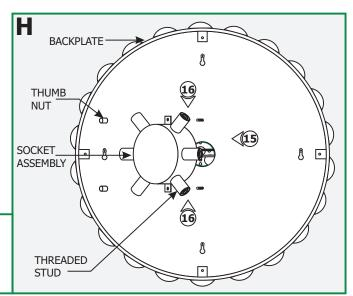


7: Screw in the threaded portion of the anchors with a Phillips screwdriver.





- **12:** Make sure that the backplate is grounded in accordance with local electrical codes.
- **13:** Connect the white socket assembly wire to neutral power wire a wire nut.
- **14:** Connect the black socket assembly wire to the hot power wire with a wire nut.



- **15:** Place all wires inside the electrical box and socket assembly.
- **16:** Mount the socket assembly to the backplate threaded studs with the thumb nuts.

Install the Lamp & Mirror

